

# The new Actros

6x4 Rigid L-Cab ClassicSpace 170mm Engine Tunnel 2651, 2653



## 6x4 Rigid

## L-Cab ClassicSpace 170mm Engine Tunnel

The extensive range of Rigid models from Mercedes-Benz Trucks set new standards in light-duty and local distribution haulage, thanks to its high efficiency and reliability. Designed to meet modern business needs, each model offers a versatile, application specific configuration for a wide range of sectors. The Rigid models from Mercedes-Benz Trucks are star-quality trucks ahead of their time.

#### Models at a glance

Model	Engine and transmission	Cab	Weight front	Weight rear
Actros 2651	OM 471, 510hp + G281-12	L-Cab Classic 2.3 with 170mm tunnel	5,052	3,868
Actros 2653	OM 471, 530hp + G281-12	L-Cab Classic 2.3 with 170mm tunnel	5,052	3,868

Weights include full AdBlue, 75kg driver, no fuel.



L-Cab ClassicSpace 2.30m, tunnel 170mm

## **Model Specifications**

#### **Engine**

Engine Model	OM 471	OM 471
Capacity	12.8l	12.8l
Power	375kW (510hp)	390kW (530hp)
Torque	2500Nm (1,844ft.lb)	2600Nm (1,918ft.lb)

#### Cab

Multimedia cockpit

Truck navigation

Digital radio

Driver's suspension seat, standard

Fold-up co-driver's seat

Air conditioning system

Windscreen, tinted, with filter band

#### **Optional equipment**

- Driver's suspension seat, comfort
- Co-drivers suspension seat, comfort
- Automatic climate control
- Cab rear wall with window
- Sun visor, exterior, transparent
- Curtain, for rear wall window¹
- MirrorCam
- Two additional remote control keys
- Multimedia cockpit, interactive
- Toolkit
- Internal yellow grab handles
- Construction-site filter
- Mercedes star, illuminated from behind
- Adjustable air deflectors
- Air deflector, snap-in, with cab side deflectors
- Cab roof air horns
- Extended central locking
- Compressed-air gun with hose
- Pull-out refrigerator under bed
- L-Cab StreamSpace 2.30m, tunnel 170mm
- L-Cab StreamSpace 2.30m, tunnel 320mm
- Upper Bunk²
- Curtain along side of bed(s)

#### Driveline

G281 - 12 speed PowerShift Transmission with single plate clutch and 3.077 RAR engine RPM 1,591 @ 100 km/h

#### **Optional equipment**

- Predictive Powertrain Control
- Power Take Off (PTO) MB 131-2c, pump
- Engine Power Take Off (PTO), rear, c, hydraulic pump ISO 7653D

#### Front axle and suspension

7.5t offset front axle with 7.5t two leaf springs

#### Rear axle and suspension

Two x 13.0t hypoid rear axle with differential locks, four bag rear air suspension

#### **Optional equipment**

Axle load measuring device<sup>3</sup>

#### **Brakes**

Disc brake, with Electronic Braking System (EBS)

Anti-lock Braking System (ABS)

Traction Control System (ASR)

High performance engine brake

Trailer brake, 2-line, brake connections, left

Stability control assist

Electronic park brake with HOLD function

#### **Optional equipment**

- Independent trailer brake
- Independent trailer brake, electronic

#### Wheelbase and frame

5500mm wheelbase with 2850mm rear overhang

#### Optional equipment

- Wheelbase 5200mm<sup>4</sup>
- Wheelbase 5800mm<sup>5</sup>
- Frame overhang 3150mm<sup>6</sup>

#### **Electrical**

Chassis mounted battery carrier left hand side

100A alternator with two 220Ah AGM batteries

2nd generation PSM (Body Interface Module)

Mercedes-Benz Telematics hardware and MB Uptime Assist

Mercedes-Benz Telematics 12 month complimentary access

Fleet Management System (FMS) gateway

Bi-xenon headlamps

LED daytime runnings light + LED tail light

Air horn, below cab

Frame mounted battery carrier left hand side

#### **Optional equipment**

- Comfort telephony, wireless charging
- 12V trailer lighting voltage reducer
- UHF radio GME TX4500S
- UHF radio GME XRS370C
- Additional socket, 12V/15A, co-driver footwell
- Body interface, behind cab
- Floodlight, bottom
- Pre-installation for rotating beacons
- Pre-installation for additional headlamps, roof
- Pre-installation for additional indicator lights
- Pre-installation for flood lamp, cab rear wall
- Pre-installation and display for up to four cameras

#### Safety

Front facing and kerb mirrors

Automatic park brake engage with door open and 0km/h

Automatic park brake engage with engine switch off

Driver airbag

Seat belt monitor

Rain sensor

Light sensor

#### Optional equipment

- Safety Pack, inclusive of Lane Keep Assist, Attention Assist, Active Brake Assist 5, Proximity Control Assist, comfort driver's suspension seat and automatic main/dipped beam and cornering light
- Tyre pressure monitor

#### Fuel, AdBlue and exhaust

390l aluminium fuel tank left hand side

60l AdBlue tank left hand side

Exhaust system, tailpipe to right and outwards

#### **Optional equipment**

- Fuel tank, 290l, left hand side, 650W x 565H
- Second tank, 290l, right hand side, 650W x 565H
- Fuel tank, 500l, left hand side, 650W x 565H
- Second tank, 500l, right hand side, 650W x 565H7
- Fuel tank, 390l, right hand side, 650W X 565H

#### Wheels and tyres

8.25" x 22.5" steel rims with 295/80R 22.5 tyres

#### **Optional equipment**

- 8.25" x 22.5" Dura-Bright rims
- Spare rim and tyre

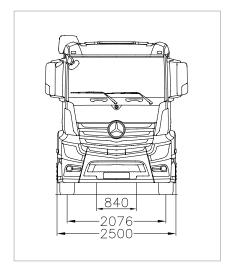
#### **Maximum weights**

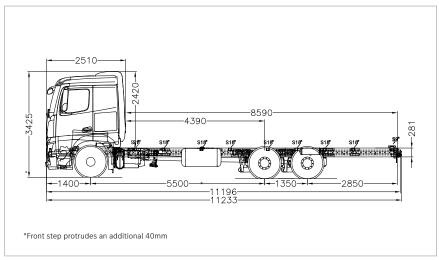
26,000kg GVM, 45,000kg GCM

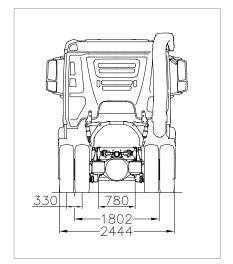
#### Warranty

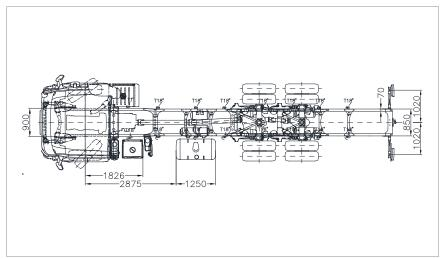
2 year bumper to bumper with 4 year/800,000km driveline warranty

#### **Chassis drawing and dimensions**









 $<sup>^{\</sup>rm 1}\mbox{Only}$  with cab rear wall with window

<sup>&</sup>lt;sup>2</sup>Only with StreamSpace cab

<sup>&</sup>lt;sup>3</sup> Indication only - not certified

<sup>&</sup>lt;sup>4</sup>Overhang changes to 2250mm

 $<sup>^{\</sup>rm 5}{\rm Steering}$  wheel changes to 500mm, drivers airbag not available

<sup>&</sup>lt;sup>6</sup>Only with 5800mm wheelbase

<sup>&</sup>lt;sup>7</sup>Only with 500l left tank

